
Stainless Steel Device Racks

for Carrier 10 Charging Station™

(Compatible with LNC8200)

Need to fit bigger devices in your Carrier 10 Charging Station? Install the Stainless Steel Device Rack and expand the device compatibility to large Chromebooks and Laptops.







Follow the steps below to check your device's compatibility.



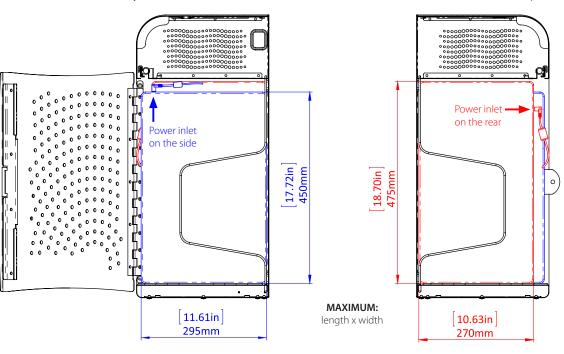
Check where the power inlet is located on your device. Is it on the side or on the rear of your device?

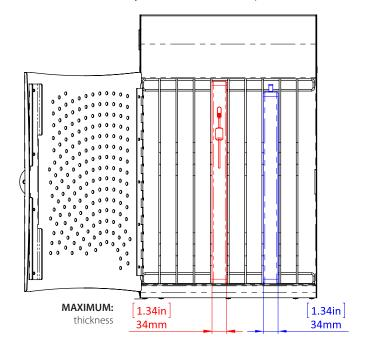


Check your device dimensions.
Use the **blue** measurements if the power inlet is on the side.
Use the **red** measurements if the power inlet is on the rear.



If your device is smaller than the measurements shown below, your device is compatible.





STATION	DESCRIPTION	TOTAL DEVICES	MAX DIMENSIONS:	MAX DIMENSIONS:	MAX DIMENSIONS:	MAX DIMENSIONS:
COMPATIBILITY		PER STATION	POWER ON SIDE (mm)	POWER ON SIDE (inches)	POWER ON REAR (mm)	POWER ON REAR (inches)
LNC8200	Stainless Steel Device Rack	10	450mm x 295mm x 34mm	17.72in x 11.61in x 1.33in	475mm x 270mm x 34mm	18.70in x 10.63in x 1.34in

www.lockncharge.com

Phone: 888-943-6803

